

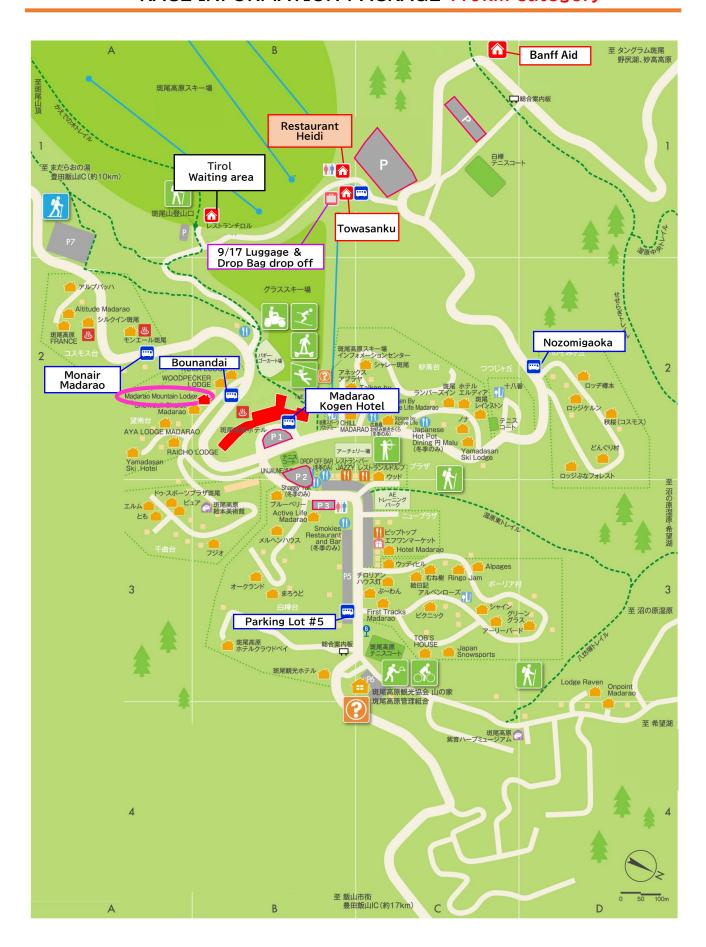
Dear Race Participants (110km category)

Thank you for registering for the Shinetsu Five Mountains Trail Race 2023. The race is coming up soon and we hope that you're well prepared. Please read this race information package carefully before the race. We look forward to seeing you at the start line!

110km Racers Schedule						
	9:30~10:30	Race Check-In (racers,pacers)	Madarao Kogen Restaurant Heidi MAP			
	11:00-11:30	Race Briefing	Restaurant Heidi			
9/16 (Sat)	17:00~18:20	Welcome Party (for those staying overnight in Madarao Kougen on the 16th)	Restaurant Heidi			
	18:30	100mile Race start	Restaurant Heidi			
	4:00-5:20	Buffet Breakfast	Restaurant Heidi			
	4:00-5:30	Baggage check, drop bags	In front of Madarao Kougen Restaurant Heidi			
9/17 (Sun)	5:30	110km race start	Restaurant Heidi			
(Sull)	15:00	Race cutoff #1	Kurohime MAP			
	17:00	Race cutoff #2	Sasagamine MAP			
	23:30	Race cutoff #3	Togakushi MAP			
9/18	3:30	Finish line cutoff	Iizuna Resort Plaza Aurora MAP			
(Mon)	11:00~13:00	Awards ceremony	Myoko Akakura Gymnasium MAP			

110km Pacers Schedule							
9/16 (Sat)	13:00~16:30	Race Check-In (pacers)	Madarao Kougen Restaurant Heidi				
	17:00~18:20	Welcome Party (for those staying overnight in Madarao Kogen on the 16th)	Restaurant Heidi				
9/17 (Sun)	4:00-5:20	Buffet Breakfast (for those staying overnight in Madarao Kogen on the 16th)	Restaurant Heidi				
	5:30	110km Race start	Restaurant Heidi				
	7:00	Pacer Bus (Stops by convenience store.)	(Direct Bus)(Via Akakura tourism association) From Madarao Kougen Hotel to Sasagamine				
	10:30~17:00	Pacer check-in & baggage check (receptionist on that day)	Sasagamine <u>MAP</u>				
	10:30~17:00	Pacer Waiting Area	Pacer Waiting Area in Sasagamine greenhouse Mori-no-manabiya.				





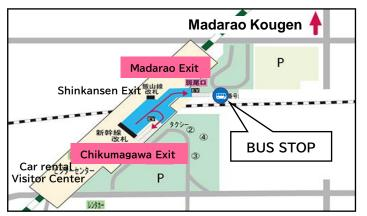


DIRECTIONS TO RACE START LINE & FINISH

■ Sat, Sept 16

JR Iiyama Station ~ Madarao Kogen Restaurant Heidi Free Shuttle Bus departure location

You have about 30 minutes to go shopping at supermarket or convenience store near the station before your bus takes off.



The free shuttle bus service is available from the JR Iiyama train station.

Please exit from the <u>Madarao Exit</u> to get to the bus departure area.

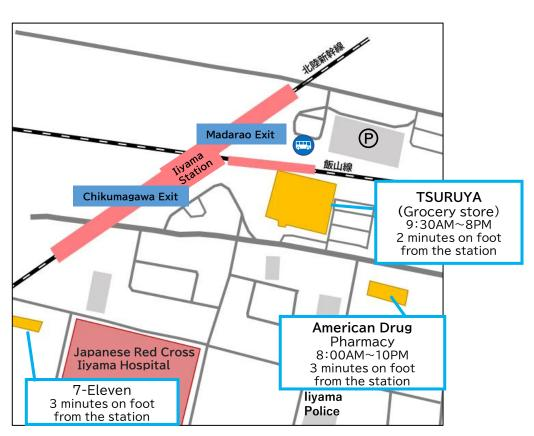
BUS DEPARTURE TIME: 8:50

Iiyama Station MAP
Bus Stop MAP

American Drug MAP
TSURUYA MAP

Seven-Eleven MAP

■ Supermarkets and convenience stores near JR Iiyama Station

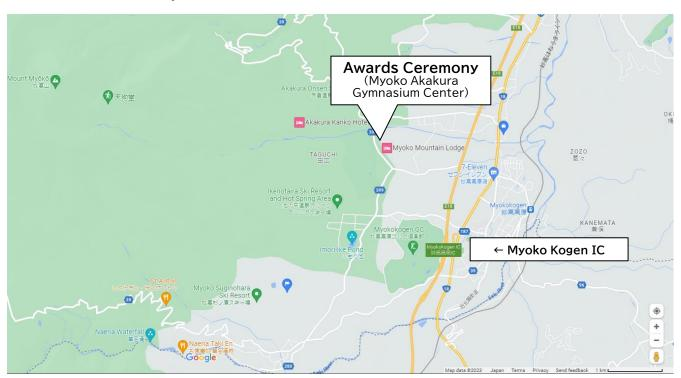




Racer Check-in/Welcome Party (Madarao Kogen Restaurant Heidi, Madaro Kogen, Iiyama, Nagano)



■Awards Ceremony (Myoko Akakura Gymnasium Center, 1516 Futamata, Ooaza, Myoko)



[By Car] IC: Toyota Iiyama Interchange

From Kanetsu Highway→Jouetsu High		Kanetsu Highway→Jouetsu Highway	2hrs50min				
Т	okyo	Chuo Highway→Nagano Highway→Jouetsu Highway	3hrs30min				Madarao
From		Meishin Highway→Chuo Highway→NaganHighway →Jouetsu Highway	5hrs30min	→ IC		\rightarrow	Kougen
Osaka	Meishin Highway→Hokuriku Highway→Jouetsu Highway	6hrs20min					

[By Public Transportation (Train)] 飯山= Iiyama

From Tokyo	Hokuriku Shinkansen	1 hr40 min	Iiyama	Free shuttle bus provided by race. (30 min.)	\rightarrow	Madarao Kougen
From Osaka	Exp. Thunderbird → Hokuriku Shk.	4 hrs	Station			



■ Preparation of mandatory gear

Make sure to carry all the mandatory gear at all time during the race. Refer to next page for details of the mandatory gear for your preparation.

This is a race in the mountains. In addition to the mandatory gear, carry any other item required to protect yourself considering factors such as your physical fitness and weather.

■ COVID-19 measures

As Japan has changed COVID-19 classification to Class 5, we have removed the operation policy for COVID-19 infection prevention for this event. We however request racers to individually give considerations for prevention of not only COVID-19 but also for other infectious diseases.

MANDATORY GEAR

Both racers and pacers must carry items 1) - 11) throughout the rac

* Depending on the conditions, additional items may be added to the mandatory gear list to ensure racer safety.

The following 3 items from the mandatory gear list will be checked:

- 1) Racer number and timing chip given to you at racer check-in.
- 2) Water and food
- 3) Mobile phone
 - * You must keep the phoneturned on during the race (until Sept 18,5:30) so that the race organizer is able to contact you to confirm your safety.
- 4) First aid kit (band aids, insect bite ointment, regular medicine, etc.)
- 5) Cup
 - * cups will not be provided at the aid stations.
- 6) Poison remover
- 7) Survival blanket
- 8) Rainwear both jacket and pants
 - * Must be waterproof and breathable, seams must be seam sealed and the jacket must have a hood). The rainwear must be in reasonable condition without notable damage/wear & tear.
- 9) Long sleeve base layer shirt (in addition to the one you are wearing during the race)
- 10) Two lights with extra batteries for both. (The lights must be bright enough to continue racing in the dark. Smartphone lights are not acceptable).
 - * Portable chargers are not acceptable.
- 11) 2 or more non-woven masks

The above items are mandatory but this does not mean that this is all that you'll need. The gear that you'll need for the race will change depending on your own physical requirements, weather, etc. The Shinetsu Five Mountains Trail race takes place in the mountains.

Please ensure that you have sufficient gear to protect yourself.



Racer Check-in

At the time of reception, please print, fill out, and submit the Reception Sheet and waiver Form and by yourself at the reception desk.

•Pacers can check in on 9/17(Sun)at Sasagamine Aid Station.

Items Given to you at Racer Check-in

- ·2 Race bibs(2 race bibs of which 1 will have a timing chip attached)
- ·2Drop Bag
- · Baggage tag (for baggage to be transported to the finish line)
- · Race pamphlet
- ·Participation Prize (For both racers and pacers)
 - Patagonia T-shirt(Capilene Cool Daily)
 - Zunda Dango
 - *Please note there is no Zunda Dango available for pacers who check-in on the race day.
 - Colantotte magnetic necklace(racers only)
 - MAGMA Athlete Barley
- •Course maps (color) will be provided at racer check-in. This map can also be used by spectators and supporters following the race.

Welcome Party

(only for those requiring accommodation on Sep-16 and arranged it via the accommodation office and their accompanying persons)

Location: Restaurant Heidi

There will be no cups provided. Please bring your own cups or mugs.

You must be wearing the wrist band for Welcome Party and Breakfast Service included in your drop bag received at racer check-in to enter the party venue. Do not remove your list band after the party and keep it on until the breakfast service.

Sponsor Booths · Food Booths

• There will be a sponsor booth and food booth beside the starting area near Restaurant Heidi.

9/16 (Sat) 10:00~17:00

Location: In front of the Restaurant Heidi Food Booths: Pizza, Coffee, Takoyaki, etc.

Seven Eleven Food Truck

9/16 (Sat) 10:00 ~19:30

Location: In front of the Restaurant Heidi

Waiting Area Location: Tirol MAP

9/16 (Sat) 10:00 ~17:00

There is no space for lying down but chairs and tables are available for resting, eating or drinking. This space is available to racers, pacers, and supporters.

Pacer Waiting Area Location: Sasagamine Aid Station

9/17(Sun)10:30~17:00

Use 「Trail Search」 or directly communicate with your racer to check your racer's ETA.



Trail Search

Breakfast Services Location: Restaurant Heidi

Available hours: $4:00 \sim 5:20$

Available to: Those requiring accommodation on Sep-16 and arranged it via the accommodation office and their accompanying persons

*You must be wearing the wrist band given during racer check-in to enter the room Our tentative menu includes sandwich, rice ball, banana, soup, beverages, and coffee.



Baggage check / Drop Bags

Important: The race is not responsible for your valuables. Please carry your valuables with you and do not leave them in your luggage and drop bags.

You can check-in your baggage such as Boston bag, drop bag, or deposit bag before your race and pick them up at the Finish Area.

■Baggage Check-in & baggage check

9/17(Sun) 4:00~5:30

Location: In front of Madarao Kogen Restaurant Heidi MAP

- •There will be separate lanes by racer bib number.
- •Please make sure you check-in your bag/drop bags to the correct truck.

Racers can check-in drop bag and baggage bound for the finish-area while pacers can check-in baggage bound for the finish-area. Pacers can check-in baggage at Sasagamine aid station also on Sep-17 (SUN).

If you have your own vehicle, park at Restaurant Heidi's parking.

■Pacers' baggage check-in on the race day (baggage and deposit bag) 9/17(Sun) 10:30~17:00

Location: Sasagamine Aid Station MAP



■BAGGAGE/SUITCASES - transported to the Finish Area

Please attach the luggage tag given to you at racer check-in. Only <u>one item</u> per person can be checked in. If you have more than one piece of luggage, please tie all the pieces together with string or rope so that they stay together and check it in as one combined item.

O2022

Use your own bag and attach a luggage tag.

Luggage tag

■How to check-in drop bag

Please use the Gray drop bag given to you at racer check-in.

Be sure to check indication on the truck to ensure your bag will be transported to the right destination.

Racers can pick up their drop bags at Sasagamine aid stations. You can also leave any unneeded items(except for Mandatory gear) inside your drop bag and pick them up after the race.

GRAY DROP BAG – transported to Sasagamine aid station (cutoff point #2) Bag Size: Width 35cm x Height 50cm x Depth 10cm



BAGGAGE/SUITCASES – transported to the Finish Area Use your own bag and attach a luggage tag.

■How to check-in pacer deposit bag

Use a black bag provided at the pacer check-in as your deposit bag.

You can put your clothes worn while waiting at Sasagamine Aid station and/or anything you are not taking to the course and receive this bag at the Finish Area.

■Collection of baggage, drop bag, and deposit bag

Location: Parking at the Finish Area 9/17(Sun) 16:00~9/18(Mon)4:30

Items not collected will be handed at the award ceremony venue.



Race Bibs & Time Measurement

- You will be given a race bib at racer check-in.
 (2 race bibs of which 1 will have a timing chip attached)
- Your time will be measured by the timing chip.



- Event staff will visually check your bib with timing chip. Attach one on the front of your upper body and the other on your backpack (back of your upper body) and ensure they are easily visible without clothes or gear covering the bibs.
- DO NOT fold the race bibs. Staff will be checking race bibs.
- After reaching the finish line, you must return the race chip. If the race chip is not returned, you will be charged a fee of JPY 2200 as compensation.
- Racers who dropped out the race and pacers whose racers did not reach Sasagamine Cutoff Point in time must return the race chip to the dropping out desk.

Race Cutoff Points & Times

•There will be 5 cutoff points as follows:

Cutoff Point #1 – Kurohime	9/17 15:00
Cutoff Point #2 – Sasagamine	9/17 17:00
Cutoff Point #3 – Togakushi	9/17 23:30

The cutoff times = time entered into the aid station. You must leave the aid station within 15 minutes of the cutoff time or you will be disqualified.

Racer Marker & Signs

There will be racer markers and signs at all intersections.

If you come across an intersection which is not marked, this probably means that you've taken the wrong route and have strayed from the racecourse. If so, please turn around and go back.

The arrows are photo reflective and shine when light is shone on with a headlight.

Red lamps will be mounted to guiding signs in the areas of night-time run.

Dropping out of the race

Notify staff at nearby aid station if you like to drop out of the race.





If you have no choice but to drop out of the race in the middle of the course due to injury or poor physical conditions, notify staff close by.

If you are unable to move on your own, contact Race HQ (HQ phone number is on race bib) and follow instructions from the HQ. You must return one bib with the timing chip to staff.

*This is crucial in confirming your safety and if you fail to do this, there might be a case where your application for this event will be denied in the future, and you are charged for the search activity cost.

If you lose your timing chip, you will be charged to pay for the actual cost of the chip. If your mobile phone is out of reception, inform and ask racers behind you to contact staff for you.

Do not push beyond your limit, have courage to drop out, and make decision early.

First Aid Team

We have setup a first aid team consisting of doctors and nurses for safe event operation.

- Each aid station and the finish area will have a first aid team with 1 to 3 doctor(s) and/or nurse(s).
- There will be multiple mobile first-aid teams to provide first aid treatment on the course during the event.
- Carry medicine or any other medical item you personally require.
- While we provide first aid treatment for accidents, injuries, and/or poor physical conditions during the race, we are not responsible for any other treatment or activities. Please pay close attention to your own health and safety.



Insurance

The race provides the following insurance coverage:

- Hospital Treatment: JPY 2,000 (per day)
- Hospitalization: JPY 5,000 (per day)
- Death & disability: JPY 5,000,000Please enroll in your own insurance plan if you require more coverage.

For runners coming from overseas and do not live in Japan, we highly recommend enrolling in a travel insurance plan that will provide you with adequate coverage for the duration of your trip as medical/emergency rescue fees can be extremely expensive in Japan. The above race insurance is meant to be used in conjunction with Japanese medical insurance and may not be sufficient for foreigners who are not covered under the Japanese health insurance system.

Race Headquarters Contact Information

080-6953-1997

9/16 (Sat) 8:00 - 9/18 (Mon) 15:00

Dangerous Animals

There are wild animals living in the mountains in this region. Carrying a bear bell is recommended. There are also bees/wasps so please bring a hat and whatever else you may need to protect yourself.

Race/Runner Updates

You can track the progress of racers on a website called "Trail Search". This website can be accessed using a PC and/or smartphone.

Tracking points for the 110km race will be at the following 8 locations:

TRAIL SEARCH https://www.runner-search.jp/timing/top/index/sfmt100/ You can view passing information in real time using racer's name or bib number.

Trail Search

Bath/Showers

There is a communal bath facility "Mure Onsen Tengu-no Yakata" located 2.5km away or a 5-min drive from the finish area. A shuttle bus will be running hourly between the facility and the finish area. The facility is open 10:00 to 21:00 with sauna, lounge area, and restaurant, and entrance fee is 600JPY per adult.

*Please make sure to Yukata clean your shoes, body, and clothes at a wash area in the finish area before entering the facility.

Those in the accommodation-requiring class can use a bath and hot water for your instant food at your accommodation in midnight.

Awards Ceremony

9/18 (Mon) 11:00 - 13:00

Location: Akakura Gymnasium, Myoko MAP

- The awards ceremony is open to all participants and supporters.
- There will be no paper/plastic cups at the awards ceremony in consideration of the environment. All racers, pacers and supporters must bring their own cups.
- Bamboo Grass Sushi, Zunda Dango, Sandwiches, Fruit and Drinks will be served.
- There will be a ceremony for top 10 finishers of each class and presenting of finisher's buckle to 100mile finishers. Remember to bring one of your bibs as the finisher buckle will be given in exchange for the bib.
- Baggage and drop bags that were not picked up at the finish area can be collected at the ceremony venue.
- There will be sales of local specialty.



Transports during the event

■ Public transport

Bus Schedule

Stopping by at convenience stores

This schedule does not account for the time for stopping by at convenience store(approx. 10 min). Prepare in advance as the convenience store might run low on products.

Area Map

Own vehicles

There are free parking areas at the start area, the finish area, departure area for pacers' bus, the award ceremony venue, and each assistant point available for anyone.

Van-dwelling and camping at night is however prohibited for safety and hygiene (toilets not available) reasons.

Follow signs in the parking and park in line. The Organizer will not be responsible for any incident in the parking areas including accidents and/or theft.

While you can use your own vehicles for transfer, you must use busses provided by the Organizer for the following transfers:

- Pacers' shuttle bus
- From Plaza Aurora (after finish for 100mile and 110km) to Madarao Area (to pick up your vehicles)

Parking

Free parking is available during the race at the following locations (see map):

DO NOT park on the street or park in a manner to cause obstruction to the traffic or others.

1) Madarao Kogen Restaurant Heidi Parking Lot (near the start line)

- · Available on 9/16 (Sat) only during racer check-in
- · There are multiple areas and follow instruction from staff.
- Park here on 9/16 (Sat) during the race.
- Do not leave your cars parked at your accommodation/hotel in Madarao Kogen during the race.
- Free shuttle bus available on 9/18 (Mon) from Myoko Akakura back to the parking lot in Madarao Kogen after the Awards Ceremony.

2) Akakura onsen tourism association Parking Lot MAP

Please do not park in areas marked with marker cones and tape as this area will be used as a bus turnaround.

3) Aid station parking lots can only be used if it is an aid station that allows racer assistance (Assistant Point).

Please do not use these parking lots if it's not an Assistant Point to avoid causing problems/complaints. Parking along the road is also prohibited as it can obstruct traffic.

4) Plaza Aurora No. 5 Parking Lot, Mure Mizubasho Garden Parking Lot MAP

- ·If you wish to park your vehicle at the finish area in advance, park at Mure Mizubasho-en parking near Parking Lot 5 which is located next to Iizuna Resort Plaza Aurora.
- •Please do not park the first parking lot in front of Plaza Aurora because it will be used for free shuttle buses, drop-backs, luggage returns, etc.

5) Myoko Akakura Gymnasium (Awards Ceremony)

•Please do not park in areas marked with marker cones and tape as this area will be used as a bus turnaround.



Aid Stations

There will be 6 aid stations and 3 water stations for the 110km race.

- There will be water, coke, sports drinks, bananas at all the aid stations (except for the water stations).
- You will only be allowed to fill up your bottle/hydration bladder with water and Hypotonic drink. Please do not fill your bottles with the other drinks.

The following is a list of aid stations and what will be available at each one (subject to change)

Click here.

MAP OF SHINETSU FIVE MOUNTAINS TRAIL AREA Crick here.

Some final words…

Thank you very much for signing up for the 2023 Shinetsu Five Mountains Trail Race. This 110km trail running race with a cutoff time of 22 hours will be both physically and mentally challenging for most racers.

The weather conditions can quickly change and can have a drastic effect your body. We (the race organizers) will have medical doctors and nurses available to prevent accidents and to help ensure your safety during the race. We would however, like to ask for the following cooperation from all the racers:

Make sure to read the race rules and notes

- · Please train sufficiently for the race and come well-prepared and in good health.
- The race will be held in an area where the elevation/altitude is over 1000 meters.
 Temperatures may drop below 10 degrees Celsius and there can be drastic weather changes. Please bring appropriate gear/equipment for the rain and cold weather.
- The race course is in the mountains and it may take a long time for help to reach you even in an emergency. There are areas along the course where there is no mobile phone reception as well. If you do not feel well, please have the courage and sound judgment to stop early and drop out of the race.
- If race staff (doctors, nurses, officials) ask you to stop racing, please follow their instructions. If you do not, you may be disqualified from the race.

RACE CONTACT INFORMATION

Shinetsu Five Mountains Trail Race – Race Headquarters

For contact in English: TEL: 080-6953-1997(9/16 8:00~9/18 15:00)

E-mail: support@sfmt100.com